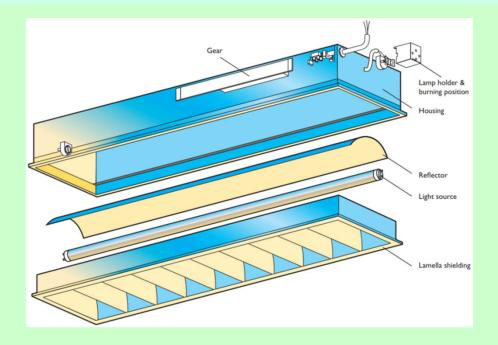
#### MEBS6004 Built Environment http://ibse.hk/MEBS6004/



### Lighting systems and components



Ir Dr. Sam C. M. Hui Department of Mechanical Engineering The University of Hong Kong E-mail: cmhui@hku.hk

Sep 2022

### Contents



- Light sources
- Light emitting diode (LED)
- Applications & luminaires
- Control gear
- Lighting controls






- Historical evolution of lighting
  - Natural light (the sun, daylight)
  - Torches (e.g. fire, wood + animal fat)
  - Candles & the wick
  - Gas lamps (e.g. street lighting)
  - Electric lamps
    - Incandescent light bulbs, fluorescent lights
    - Mercury-vapour & high intensity discharge lamps
    - Light emitting diode (LED) lighting

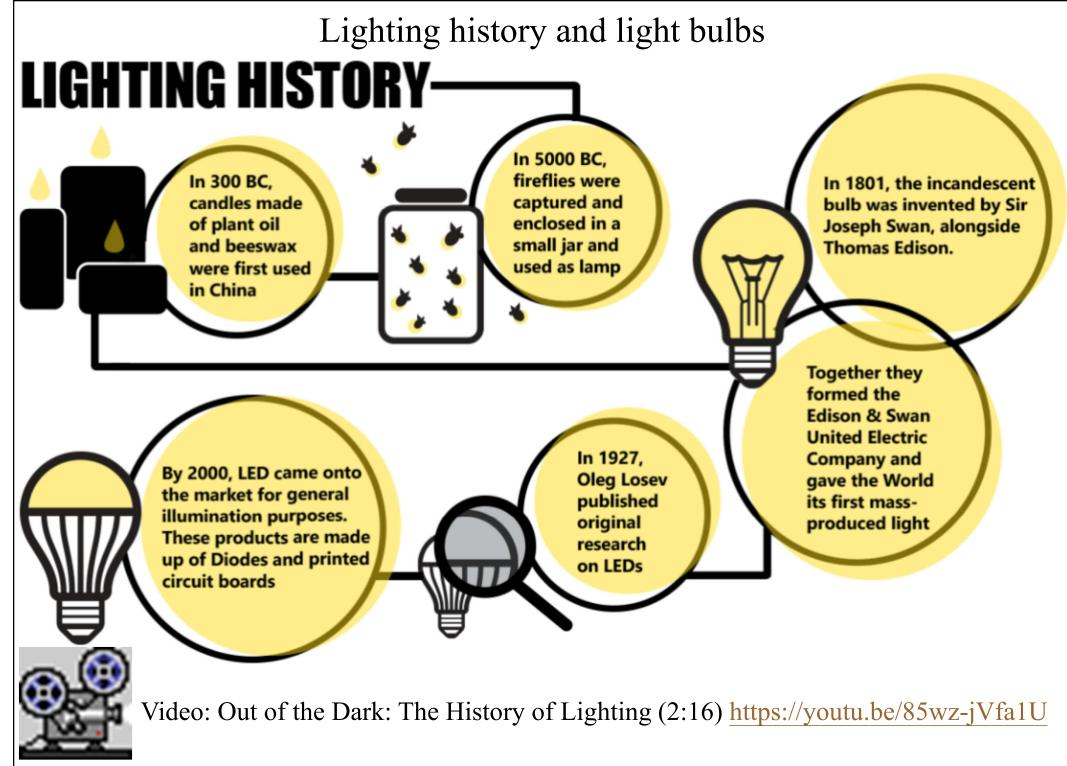
(Source: The Historical Evolution of Lighting https://www.stouchlighting.com/blog/the-historical-evolution-of-lighting)








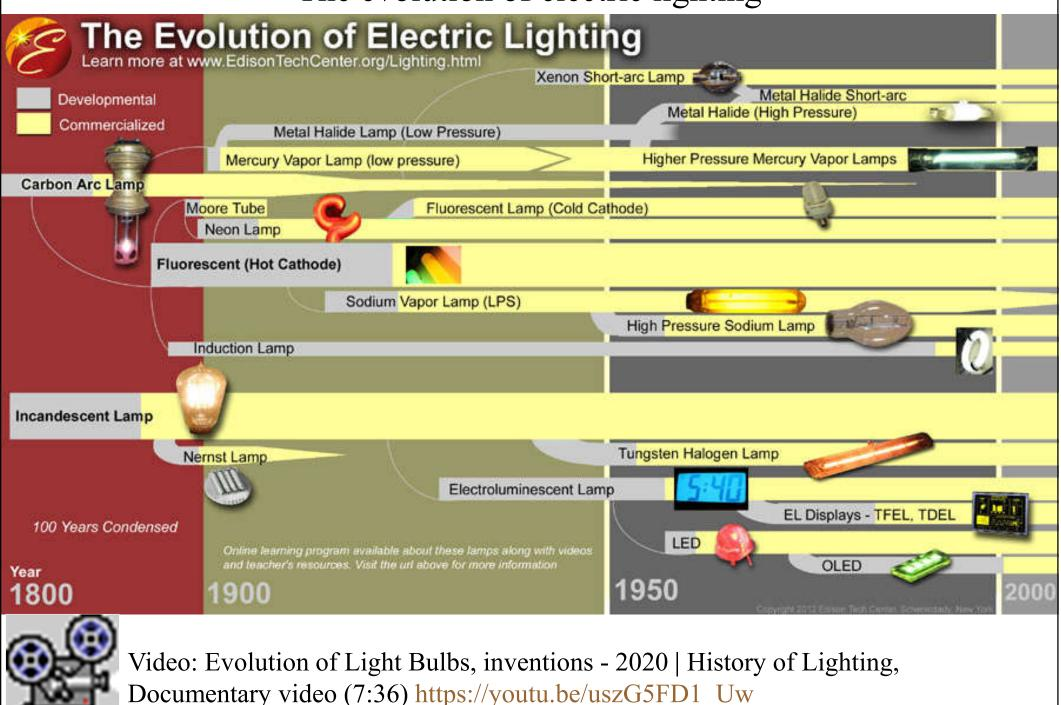




(Source: https://www.standardpro.com/advent-of-the-light-bulb/)



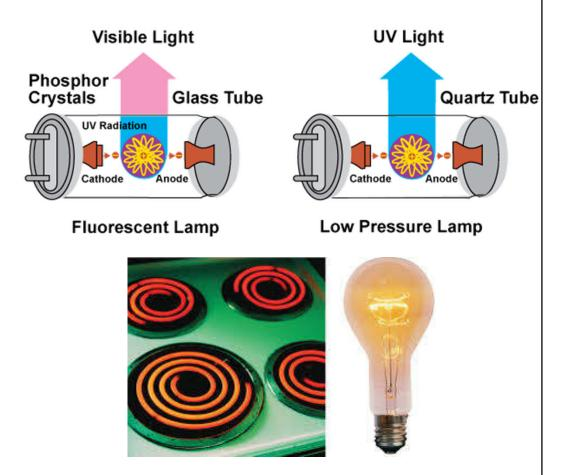
#### The evolution of electric lighting



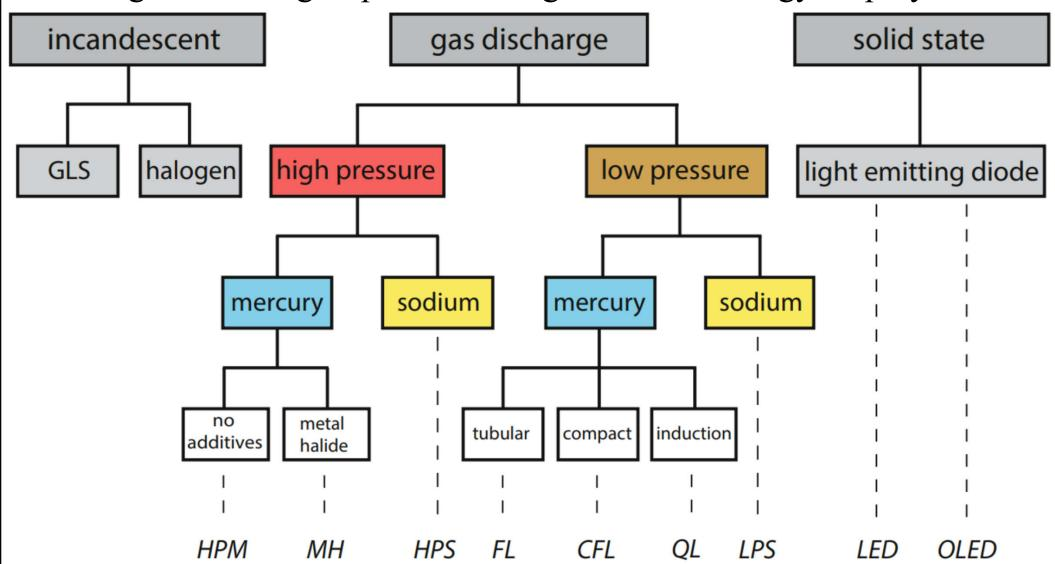
(Source: https://edisontechcenter.org/Lighting.html)



- Mechanism for production of light radiation:
  - Incandescence
  - Electric discharges
  - Electroluminescence
  - Luminescence
  - Radioluminescence
  - Cathodoluminescence
  - Chemiluminescence
  - Thermoluminescence



Light sources grouped according to the technology employed



HPM = high-pressure mercury lamp, MH = metal-halide lamp, GLS = general lighting service incandescent lamp, HPS = high-pressure sodium lamp, FL = tubular fluorescent lamp, CFL = compact fluorescent lamp, QL = induction lamp, LPS = low-pressure sodium lamp, LED = light-emitting diode, OLED = organic light emitting diode

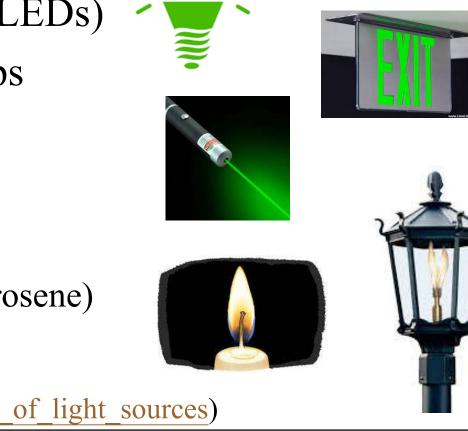
(Source: van Bommel W., 2019. Interior Lighting: Fundamentals, Technology and Application, Springer International Publishing, Cham.)



- Commonly used light sources (abbrev./code)
  - Incandescent filament (I or GLS = general lighting service)
  - Tungsten-halogen (TH or H)
  - Fluorescent (F)
  - High intensity discharge (HID)
    - Metal halide (MH or MBI or M)
    - Mercury vapour (MBF or HPMV or Q)
    - High pressure sodium (HPS or S or SON)
  - Low pressure sodium (LPS or LS or SOX)

### Light sources

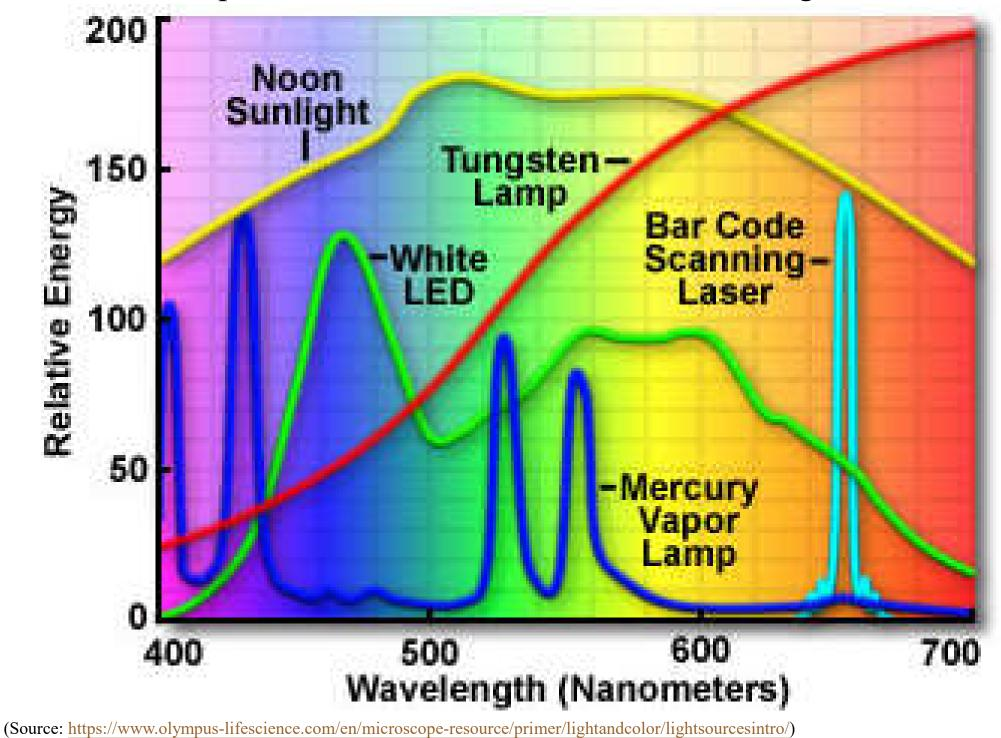
- Other light sources
  - Induction lamps
  - Light emitting diodes (LEDs)
  - Electroluminscent lamps
  - Lasers
  - Combustion sources
    - Candle flame
    - Gas light (e.g. using kerosene)



LEC

(\* See also <a href="http://en.wikipedia.org/wiki/List\_of\_light\_sources">http://en.wikipedia.org/wiki/List\_of\_light\_sources</a>)

#### Spectra from common sources of visible light

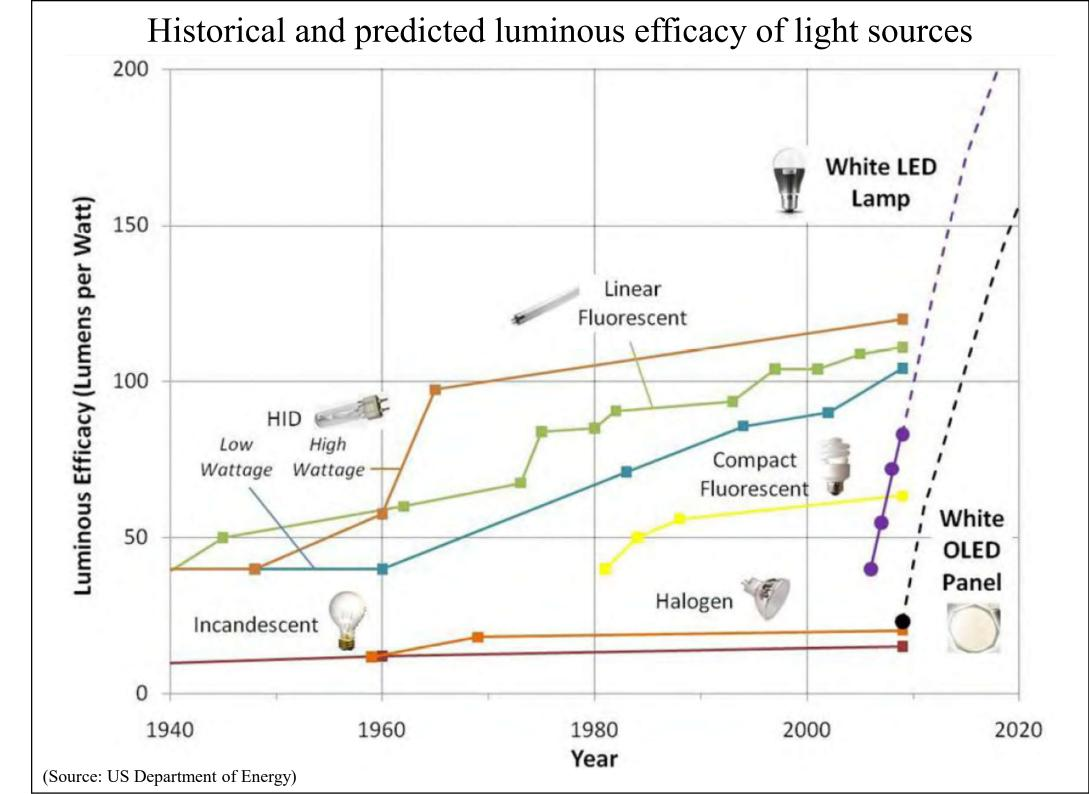


Important characteristics of lamps & light sources in interior lighting

Luminous efficacy (Lm/W)	Colour rendering (Ra)		
Lumen package (Lm)	Luminance		
Lamp price	Shape and dimensions		
Lifetime (h)	Need of gear/driver (yes/no)		
Lamp-lumen depreciation (Lx)	Run-up and reignition		
Spectrum	Dimmable (yes/no)		
Correlated colour temperature (CCT)	Ambient temperature sensitivity		
Colour rendering	Environmentally unfriendly material		


Lamp type	Lm/W	CCT	R <sub>a</sub>	Lifetime (h)	Shape
Incandescent lamp	8-12	2700	100	1000	Compact
Halogen lamp	15–25	3000	100	2000	Very compact
Tubular fluorescent	70–105	2700-17,000	60–90	15,000-20,000	Long linear
Compact fluorescent CFL	70–80	2700–5000	60–90	12,000–20,000	Compact
Induction lamp	65–75	3000-4000	60–90	60,000–75,000	Compact
Compact metal- halide	70–95	2700-4500	70–95	7000–12,000	Compact
Single LED (white)	80-180	2700-10,000	60–95	20,000-100,000	Point source
LED system (white)	70–160	2700–10,000	60–95	20,000-100,000	Many shapes, compact to large
OLED (white)	40-80	2700–6000	60–95	10,000–40,000	Flat, up to $50 \times 50$ cm

(Source: van Bommel W., 2019. Interior Lighting: Fundamentals, Technology and Application, Springer International Publishing, Cham.)

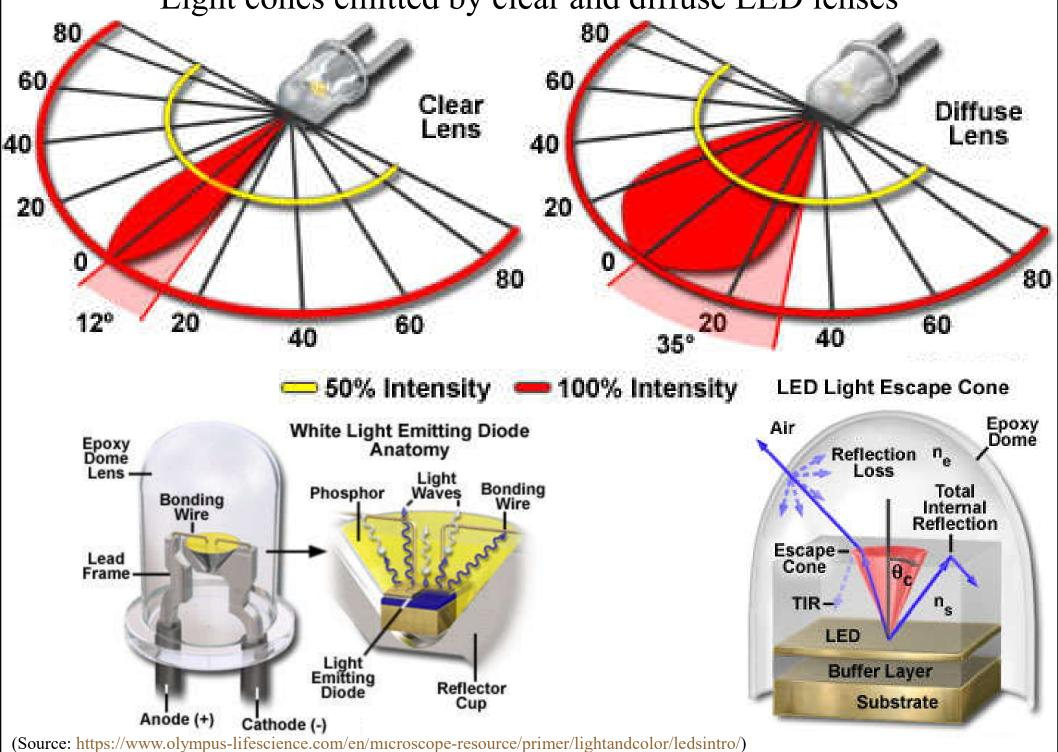


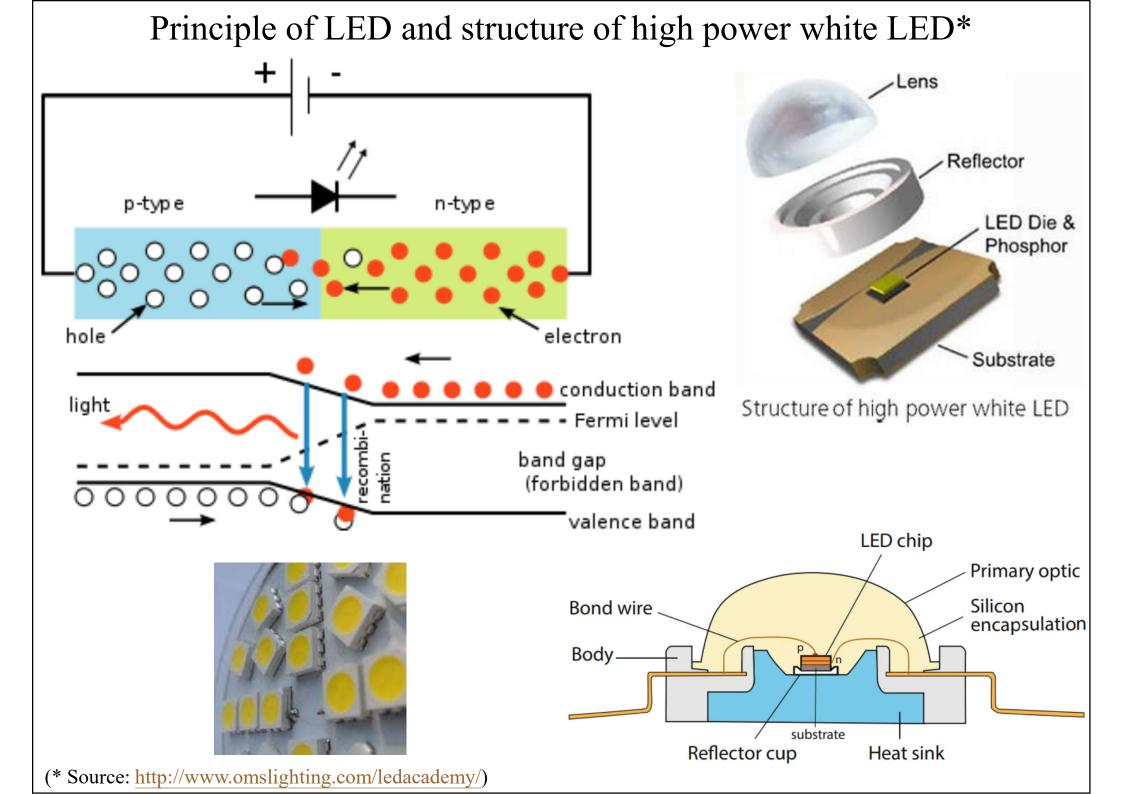


- Light emitting diode (LED)
  - Produces light by electroluminescence at low voltage "p-n" junction (e.g. indicator lights)
  - Development of white light & high output LEDs enables wider use in lighting systems



#### Light cones emitted by clear and diffuse LED lenses







- Solid state lighting (SSL)
  - Emits light from semi-conductor (solid)
    - Light emitting diode (LED)
    - Organic light-emitting diodes (OLED)
    - Polymer light-emitting diodes (PLED)
  - Advantages:
    - Low power consumption
    - Reduced heat generation
    - Greater resistance to shock, vibration, and wear
  - LED retrofits (not ideal), versus LED luminaires



#### New generation of LED lighting fittings



(Source: https://www.lightengine-tech.com/led-general-lighting-solution



### • Light emitting diode (LED)

- Advantages
  - Low power consumption
  - Long lasting (long useful life)
  - Durable (withstand impact & vibration)
  - Cool (little heat produced)
  - Modular design & compact size
  - Controllability (colour balance & intensity)
  - Instant on, frequent switching
  - No annoying flicker
  - Low cost of manufacture
  - No ultraviolet & infrared radiation
  - Mercury free

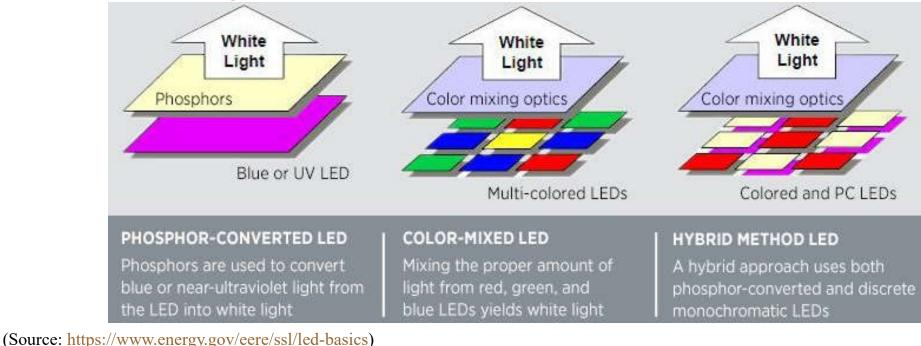
#### LED candles

- Disadvantages
  - Focused, directional light
  - Need different optics design
  - May need heat sink (thermal management)





- White light LED
  - Mixing light from multiple LEDs of various colours, or using a phosphor to convert some of the light to other colors





- Colour changing LED lighting
  - Tunable lighting systems employ banks of coloured LEDs that can be individually controlled
- LED drivers
  - An appropriate circuit to control electrical power
- Thermal management & heat mitigation
  - The housing of high-power LEDs should be designed to adequately dissipate heat
  - Efficiency decreases with operating temperature



• Video: LEDs and OLEDs - How it Works, Inventors (7:18)




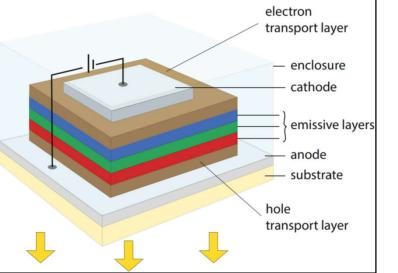
- https://youtu.be/8quZrUcRFlw
- All about Light Emitting Diodes and Organic LEDs. How they work, the difference between them.
- Learn about the inventors of the lights at the end of the program.



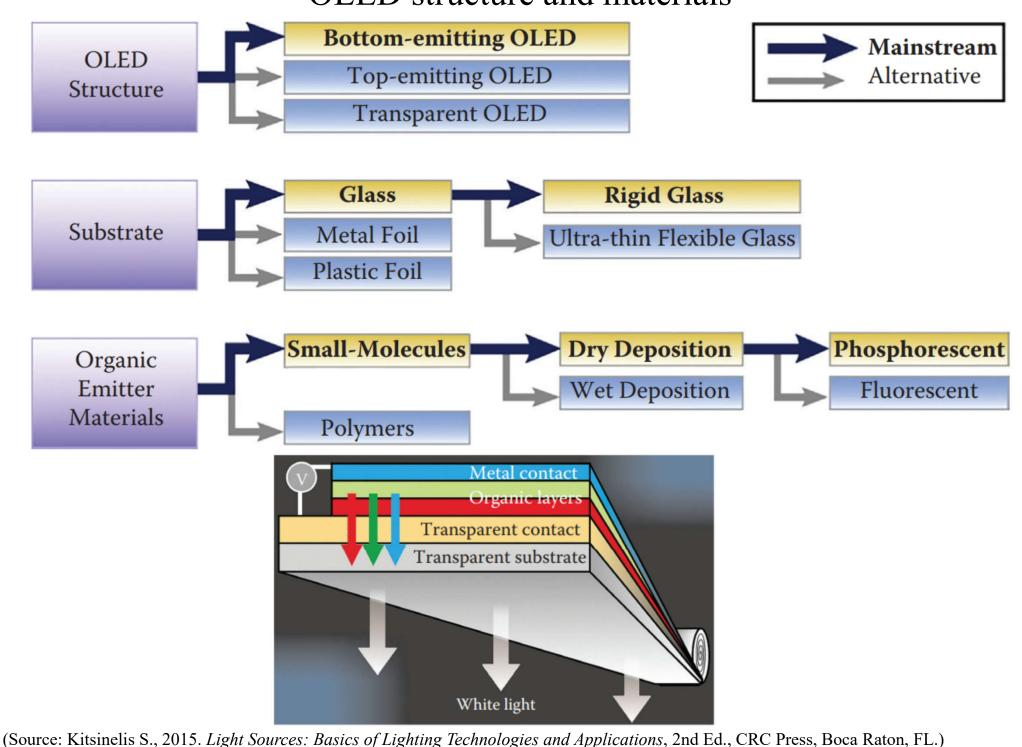
- Organic light emitting diode (OLED)
  - LED made of organic semiconductor material
  - Can create large area lighting panels
  - Can be used to make flexible & transparent panels
  - They are expensive & difficult to produce





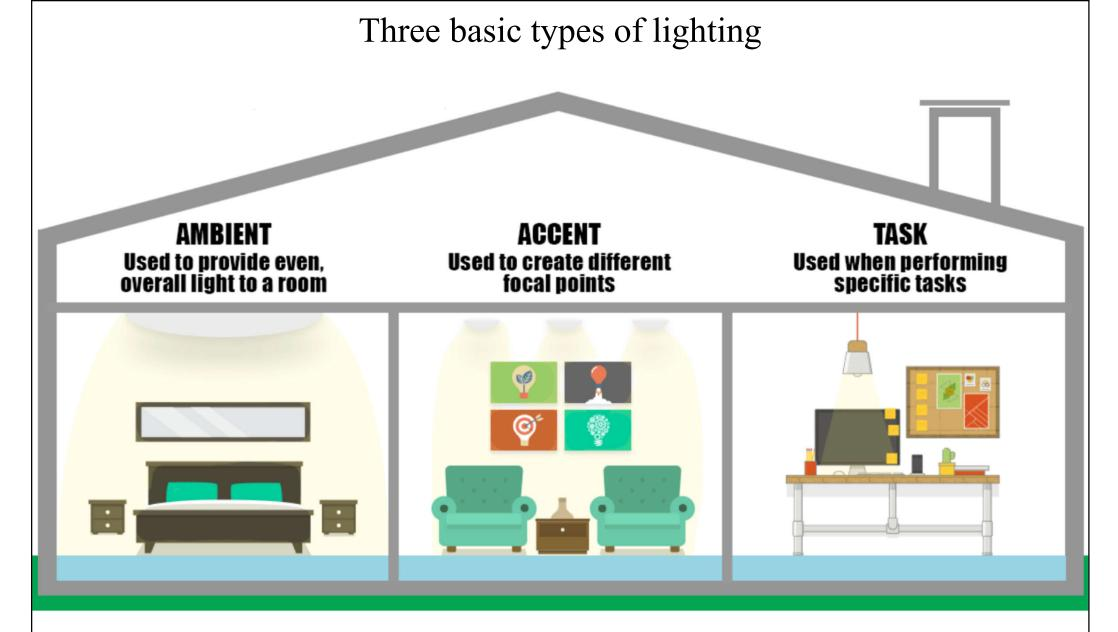


#### OLED structure and materials





- Common applications
  - Indoor lighting
    - Residences, offices, classrooms, health care, retails
  - Outdoor lighting
    - Street & stadium lighting, architectural floodlighting
- Special applications
  - Lighting for art, entertainment, emergency, safety
  - Lighting for transport, parking, manufacturing
  - Digital signage (e.g. advertisements, exit signs)





Video: Lighting Tips at a Glance (1:35) <u>https://youtu.be/yR\_Pa-a0W6k</u>



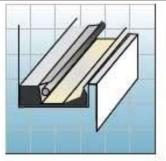
- Four types of lighting methods
  - General ambient indoor lighting
  - Ambient outdoor lighting
  - Task lighting
  - Accent lighting



- Components of lighting systems
  - Lighting hardware & auxiliary equipment
  - Environmental components (architectural & interior design, decoration)

#### Types of fixtures for different lighting methods

<ul> <li>General ambient indoor lighting:</li> <li>Chandelier (水晶吊燈)</li> <li>Ceiling mounted fixture</li> <li>Wall-mounted fixture</li> <li>Traditional recessed fixtures and / or LED downlights</li> <li>Track light</li> <li>Floor lamp</li> <li>Table lamp</li> </ul>	<ul> <li>Ambient outdoor lighting:</li> <li>Spotlight</li> <li>Hanging fixture</li> <li>Garage and canopy lighting</li> <li>Post lantern</li> <li>Wall lighting</li> <li>Recessed fixture used in overhanging structures</li> </ul>
<ul> <li>Task lighting:</li> <li>Directional gimbal recessed fixture or downlight</li> <li>Pendant lighting</li> <li>Slim line bar and undercabinet</li> <li>Tape and extrusion</li> <li>Portable or desk lamp</li> </ul>	<ul> <li>Accent lighting:</li> <li>Track light</li> <li>Slim line bar and undercabinet</li> <li>Tape and extrusion</li> <li>Directional recessed fixture or downlight</li> <li>Wall-mounted fixtures</li> </ul>



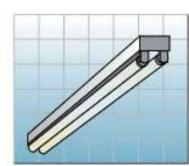
Cove-mounted Uplighting



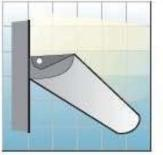
Recessed Round Wall-washers



Functional Wall Sconce



Open Fluorescent Luminaire, Striplight



Wall-mounted Uplighting



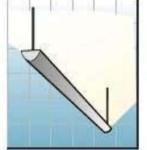
Decorative Pendant Downward Light

Industrial

A DEPENDENCE OF

Suspended Direct-Indirect

Fluorescent Luminaire (mostly up)



Suspended Linear Fluorescent Luminaire



Portable Task Lighting



Recessed Round Downlight



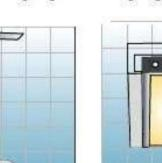
Track Lighting (Metal Halide)



Open HID High-bay (Metal Reflector) Luminaire

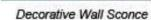


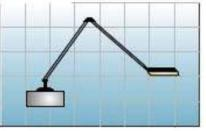
Different types of lighting fixtures





Task Lighting, Fixed and Furniture



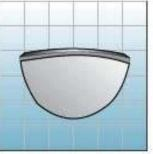


Typical Compact Fluorescent Task Light



Open HID High-bay Luminaire, Glass or Plastic Reflector

Track Lighting (Incandescent)







Open Fluorescent Luminaire, Refl. Portable Torchiere Uplight



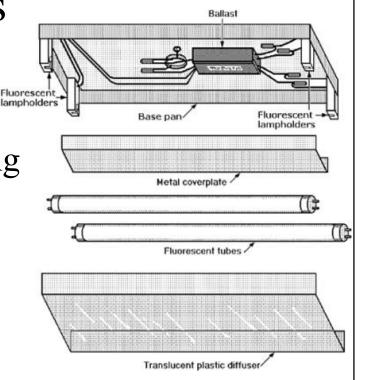




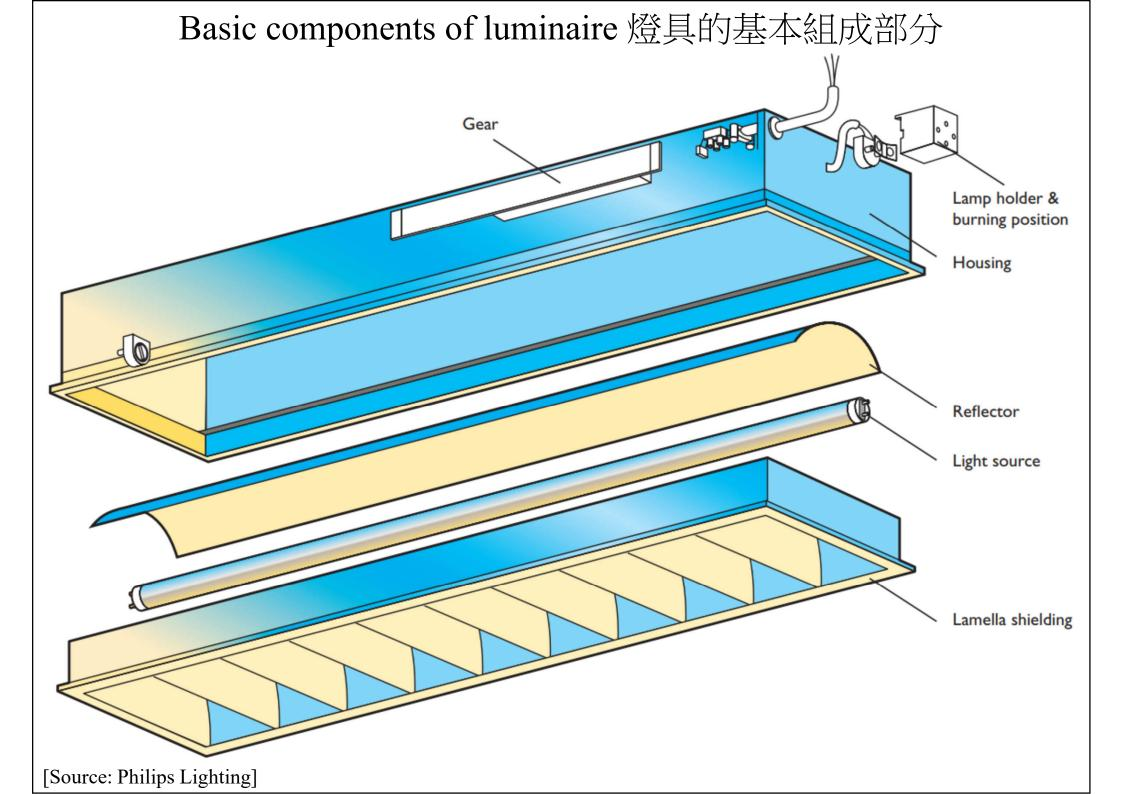


### Components of lighting systems

- Lighting components
  - Power source
  - Power controller: switching/dimming
  - Power regulators: ballasts
  - Light source: lamp
  - Optical control: luminaire or fixture
- Environmental components
  - Room finishes: reflectances & texture
  - Spatial envelope: room boundaries
  - Fenestrations: windows & skylights

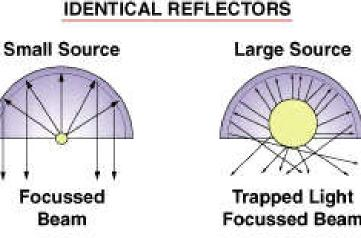


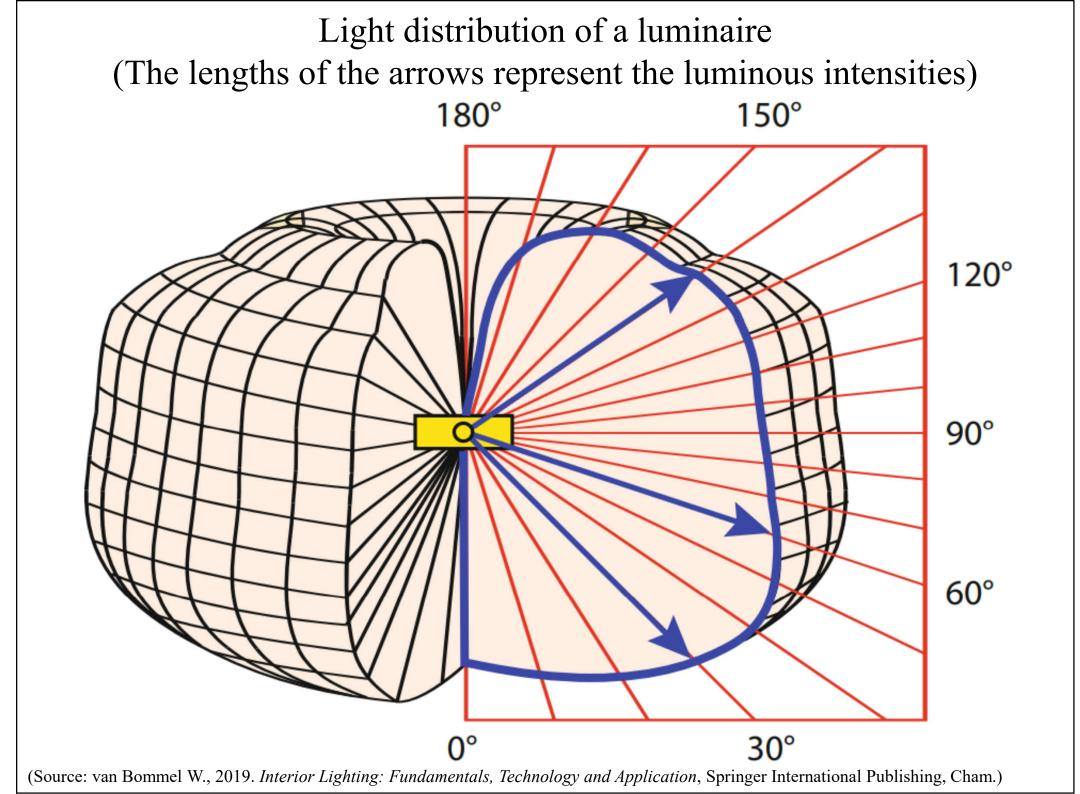






- Luminaire (light fixture)
  - A complete lighting system:
    - A housing and lampholders
    - Lamps (w/ a ballast/transformer)
    - Optical system
      - Reflector, and either a lens, louver or diffuser
      - For controlling brightness
  - It may also include some type of electrical control dimmers, hilo switching, daylight sensors, etc.
  - Control light distribution in various directions



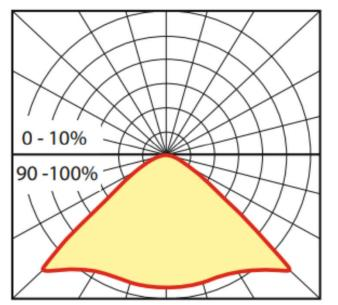




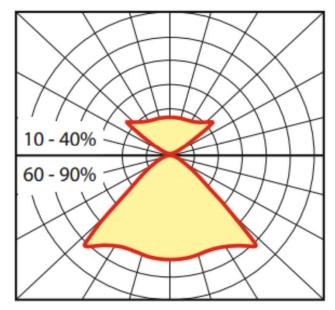
- Six basic classifications of luminaires:
  - <u>Direct</u> luminaire where all the light is directed down
  - <u>Semi-direct</u> luminaire where the majority of the light is directed down
  - <u>General diffuse</u> luminaire where light is distributed in all directions
  - <u>Direct-indirect</u> luminaire where light is distributed equally up and down
  - <u>Semi-indirect</u> luminaire where the majority of light is directed up
  - <u>Indirect</u> luminaire where all the light is directed up

#### Luminaire classification system for indoor lighting luminaires

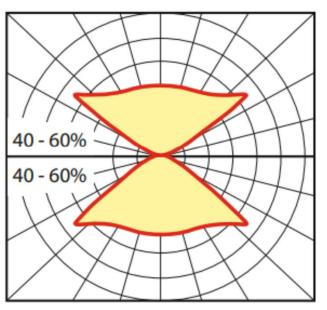
#### Direct



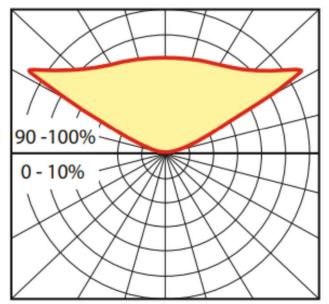
#### Semi-direct



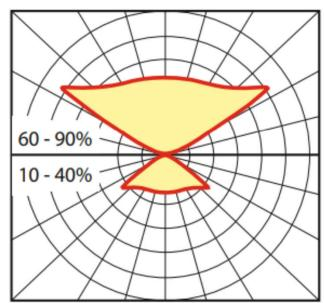
#### **Direct-indirect**



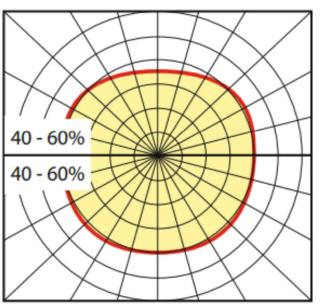
#### Indirect



#### Semi-indirect



#### General-diffuse



(Source: van Bommel W., 2019. Interior Lighting: Fundamentals, Technology and Application, Springer International Publishing, Cham.)



- Optical systems (for controlling light)
  - Reflection
    - Specular, diffuse, spread, selective
  - Transmission
    - Direct, diffuse, spread, selective
  - Refraction



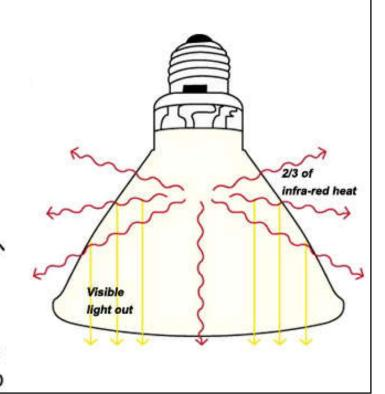


PARABOLIC

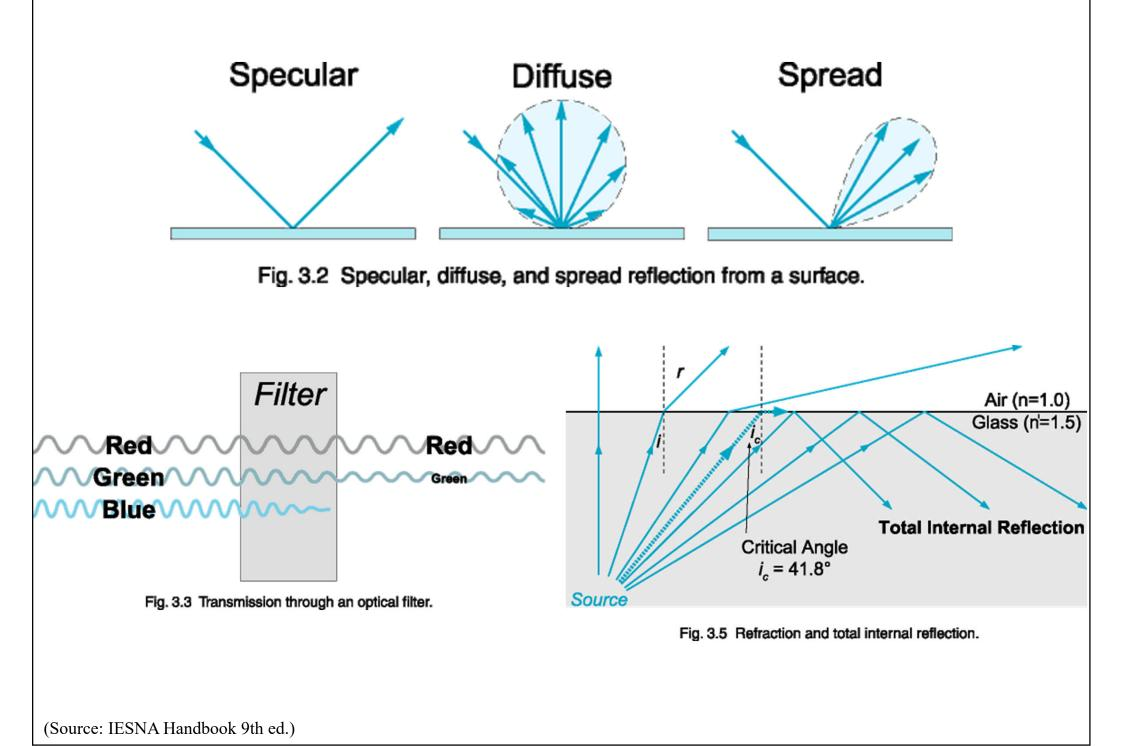




COMPOUND



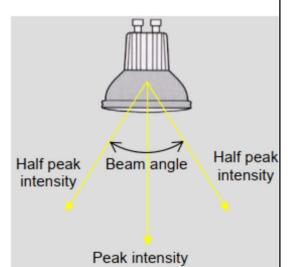
#### Methods of controlling light





# **Applications & luminaires**

- Shielding angle
  - Shielding lamps from direct view into critical directions with the aid of the housing of the luminaire or with mirrors or baffles
  - The higher the lamp luminance, the larger the shielding angle needs to be
- Beam angle
  - Angle where the light intensity has fallen to 50% of the peak value





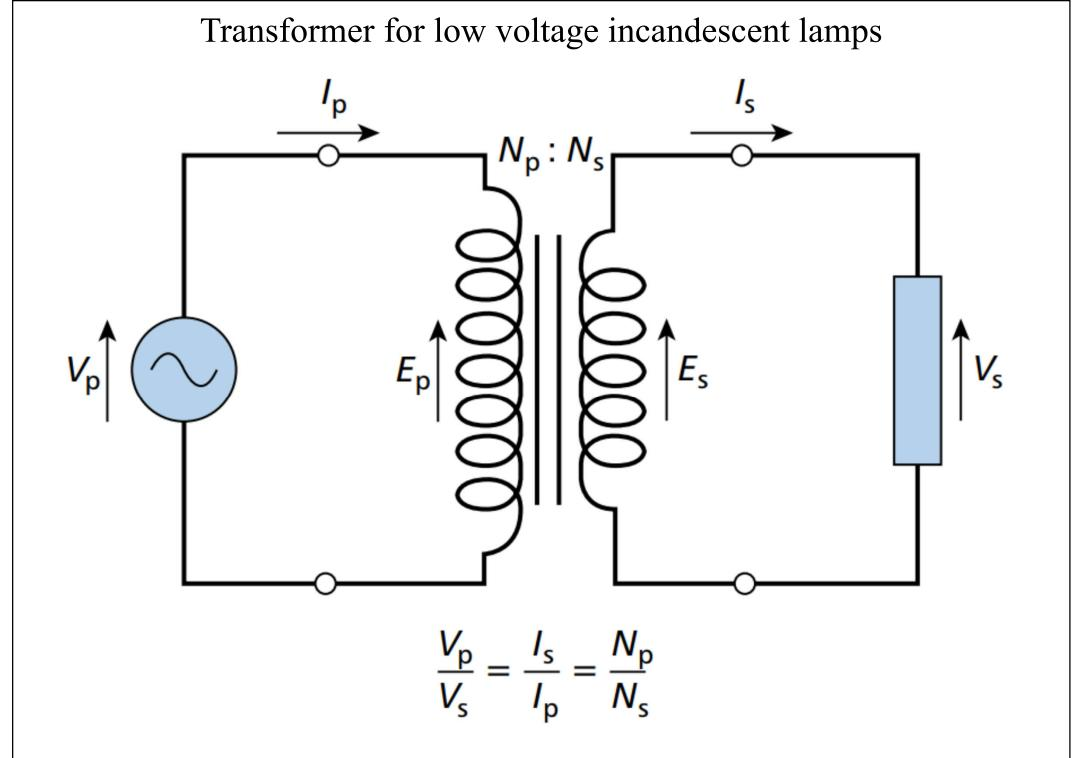
# **Applications & luminaires**

- Luminaries Efficacy Rating (LER)
  - LER = (Photometric Efficiency x Total Lamp Lumens x Ballast factor) / Luminaire Input Watts
- How to classify fluorescent luminaires & systems
  - Mounting: recessed, surface (ceiling or wall) & suspended
  - Distribution: direct, indirect, direct/indirect
  - Type of fluorescent lamp: T12, T8, T5
  - Nominal dimensions: 1 x 4, 2 x 4, etc
  - Application: commercial, industrial, residential, special purpose






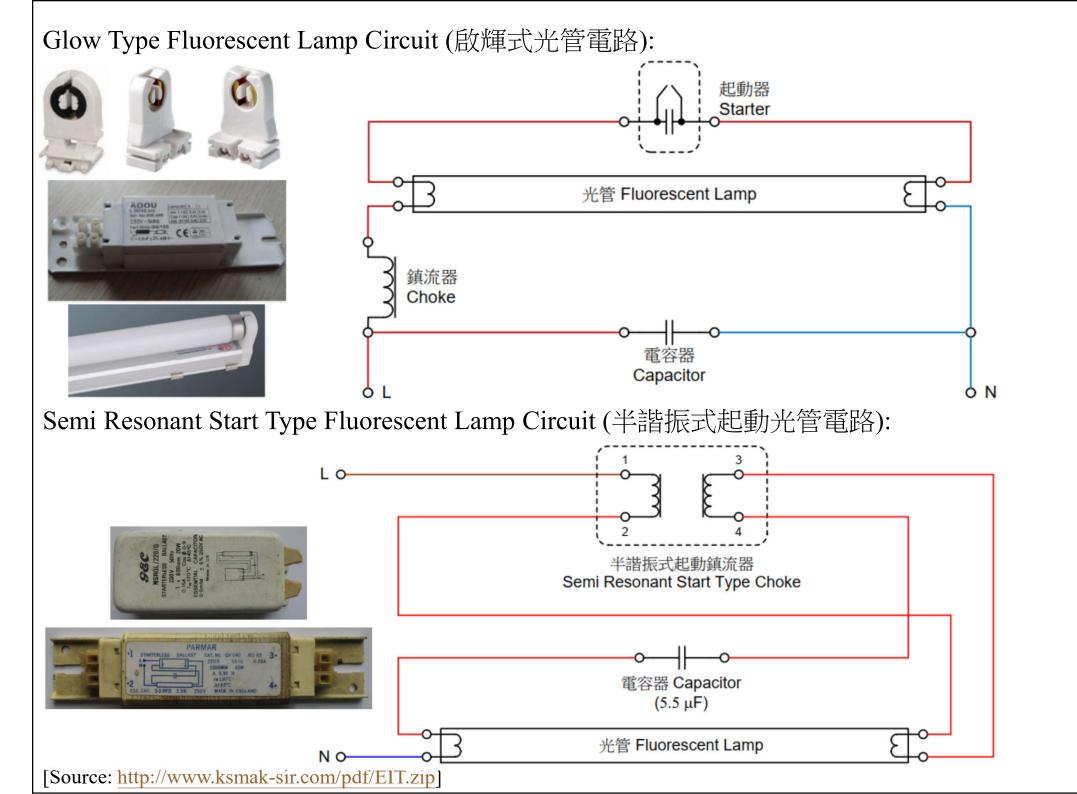
- Lamps & light sources requiring control gear:
  - Incandescent lamps (other than mains electricity rated)
  - Fluorescent lamps
  - High intensity discharge lamps
  - Other discharge lamps
  - LED/OLED light sources
  - Emergency luminaires
- Incorporated within the luminaire, separate or remote; may also supply multiple luminaires



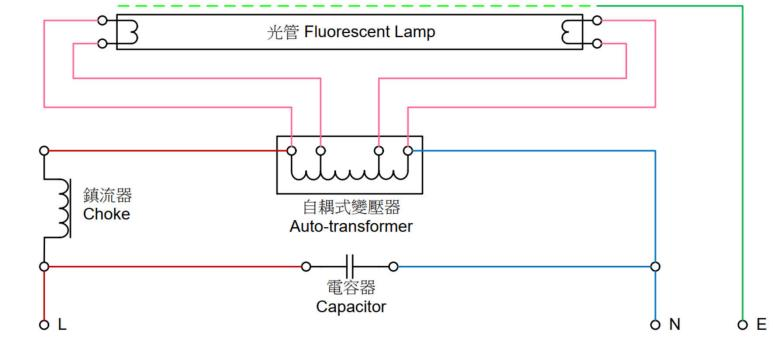
Fluorescent lamps & starters 螢光管和起動器



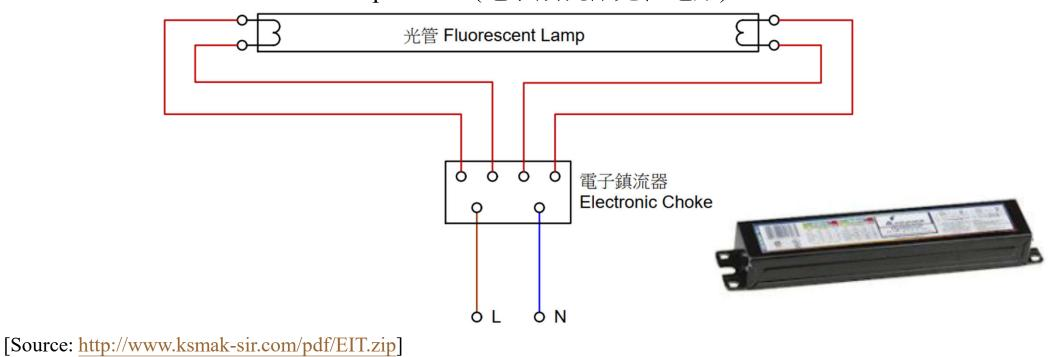
[Source: http://www.ksmak-sir.com/pdf/EIT.zip]

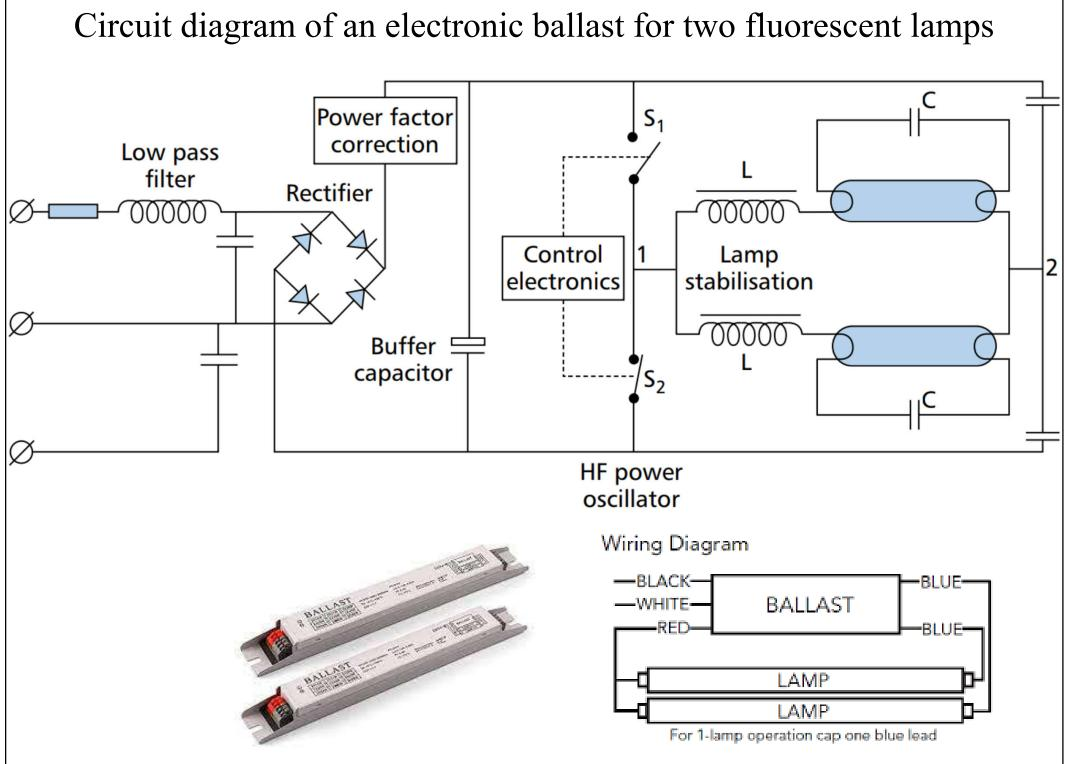


#### Quick Start Fluorescent Lamp Circuit (快速起動光管電路):



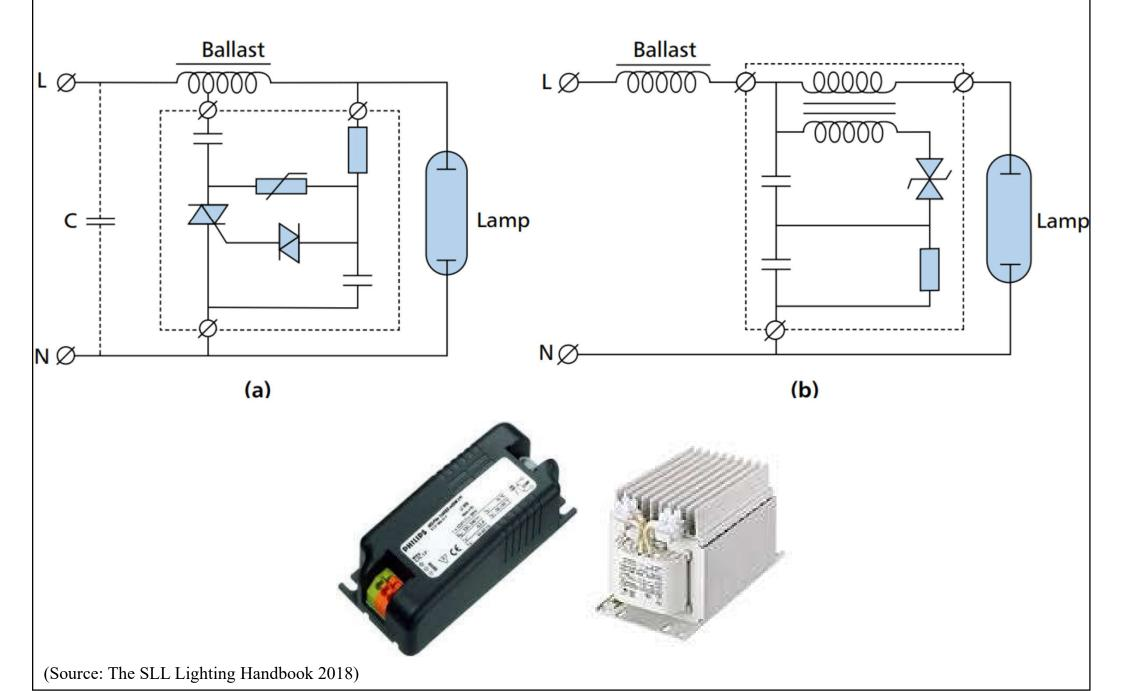
Electronic Choke Fluorescent Lamp Circuit (電子鎮流器光管電路):





(Source: The SLL Lighting Handbook 2018)

#### Control gear for discharge lamps Igniter circuits: (a) semi-parallel, (b) superimposed

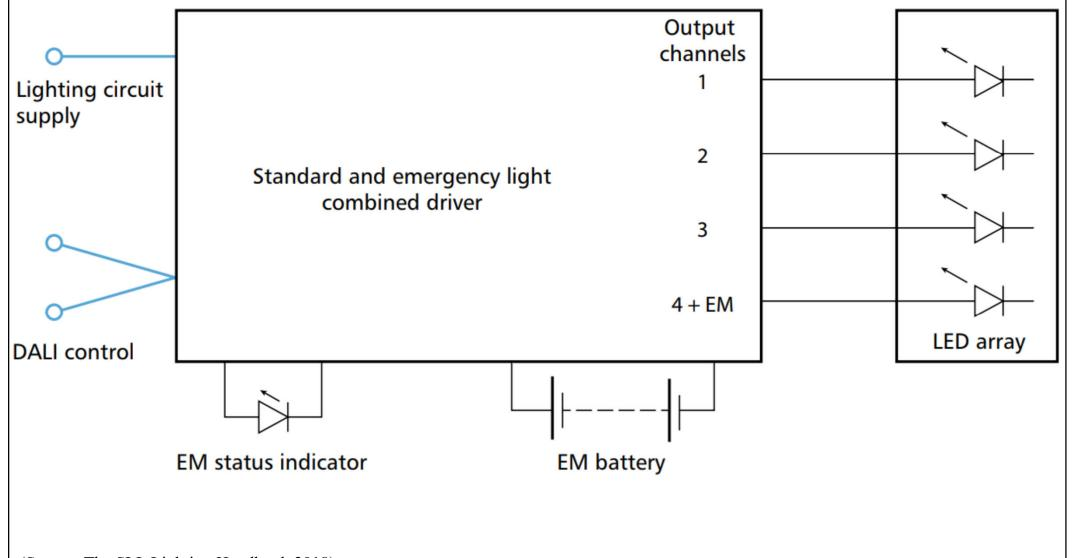






- Control gear or drivers for LED/OLED lights:
  - Constant current & constant voltage drivers
  - Galvanic insulated & non-insulated drivers
  - Indoor & outdoor drivers
  - Dimmable & non-dimmable drivers
  - Single-channel & multi-channel drivers
  - Built-in & independent (remote) drivers
  - Standard & industrial grade drivers
  - Linear & compact shaped drivers

Control gear for emergency lighting applications: Single driver with automatic control & remote monitoring; only channel 4 remains in operation during emergency conditions

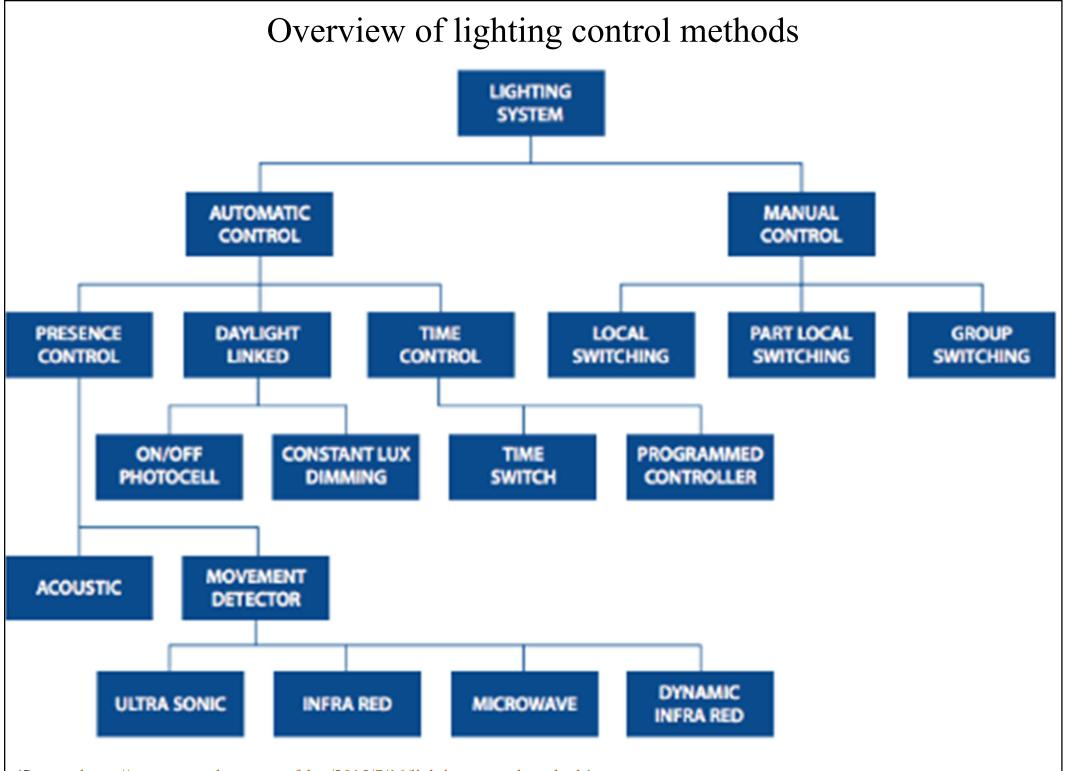


(Source: The SLL Lighting Handbook 2018)

- A good lighting system design includes a good lighting controls design to enable users manually or automatically to:
  - Turn the lights ON & OFF using a switch; and/or
  - Adjust light output up & down using a dimmer
- Benefits for the owner:
  - Flexibility to satisfy user visual needs
  - Automation to reduce energy costs & improve sustainability

### Benefits of good lighting controls

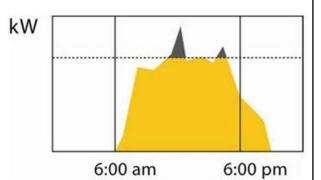
Visual Needs	Energy Management & Sustainability
<ul> <li>Change space appearance</li> <li>Facilitate different functions of the space</li> <li>Alter atmosphere &amp; mood</li> <li>Reduce glare &amp; visual discomfort conditions</li> <li>Increase user satisfaction by providing users the ability to control their lighting</li> </ul>	<ul> <li>Reduce both energy demand &amp; energy consumption</li> <li>Reduces building operating costs</li> <li>Comply with building energy codes</li> <li>Facilitate more efficient building operation &amp; maintenance</li> <li>Provide data &amp; information for building optimization</li> </ul>



(Source: https://www.controlco.com.au/blog/2015/7/16/lighting-control-methods)

- Control strategies
  - Manual control (local/group)
  - Time scheduling (time-based control)
  - Occupancy sensing (vacancy sensing)
  - Daylight response (to reduce electric lights)
  - Institutional task tuning (user preference, scene)
  - Colour tuning (various effects)
  - Data generation (intelligence)
  - Demand response ( $\psi$ demand costs)

(Source: https://lightingcontrolsassociation.org/2017/07/21/introduction-to-lighting-controls/)



6:00 am

6:00pm

kW

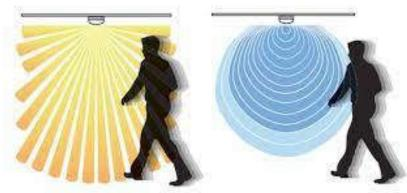
- General types of lighting controls
  - 1. <u>Standalone devices (luminaire-based)</u>
    - Autonomous operation of a lighting load, which may be a luminaire or luminaires installed on a switch leg
    - Standalone embedded sensors
  - 2. <u>Room-based control systems</u>
    - A package of lighting controllers & input devices designed for autonomous room-based operation
  - 3. <u>Centralized building control systems</u>
    - Programmable lighting control for entire floors, buildings or campuses

- Lighting control techniques & tools
  - Manual control (switches)
  - Timed control (timeclocks)
  - Presence detection
  - Absence detection
  - Photocells
  - Daylight linking
  - Constant illuminance adjustment
  - Dimming & regulation



### Occupancy sensing detection

- Passive infrared detectors
- Microwave detectors
- Ultrasonic detectors

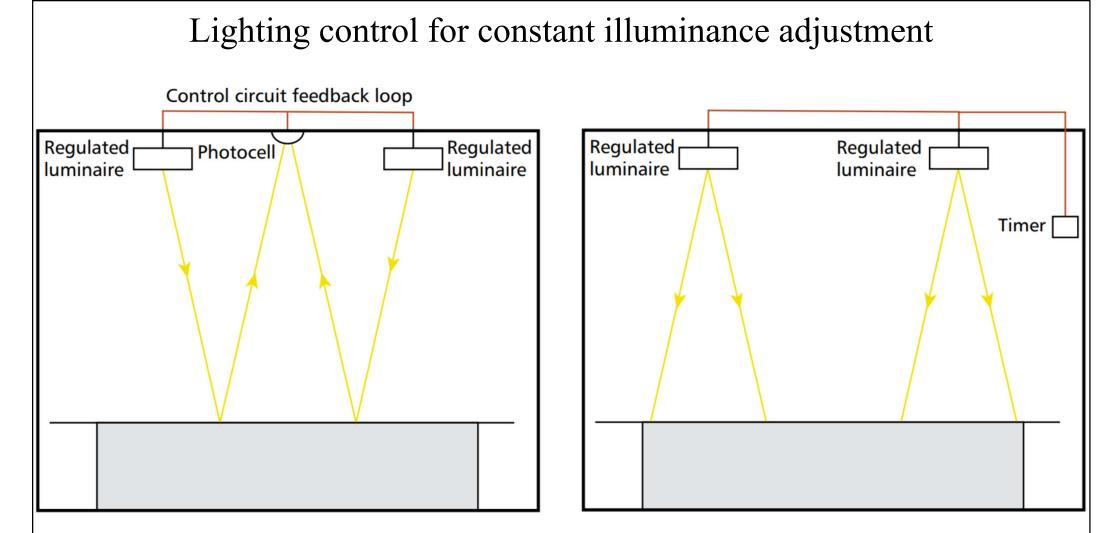


- Photocells & daylight linking
  - Measure available light at a specific location
  - Switch off or dim/regulate the electric lighting
    - Can adjust for constant illuminance at working plane
- Dimming: by supply voltage or electronic

### Daylight linking of luminaires from left to right



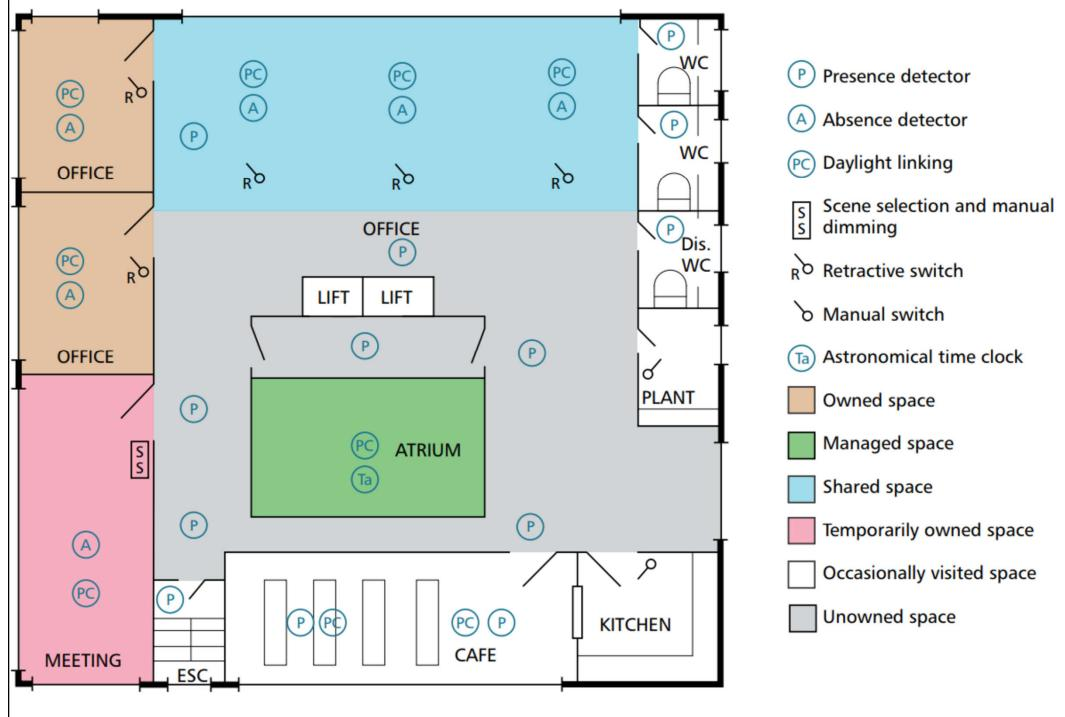
(Source: SLL, 2016. Control of Electric Lighting, Lighting Guide 14, Society of Light and Lighting (SLL), London.)



(a) A photocell is used to measure the reflected light from the working plane to adjust the light output to the required output (b) a timer/data connection is used to regulate the luminaire output at a pre-set level based on 'hours run/maintenance offsets' feedback from the luminaires and manufacturer's data on lamp degradation

(Source: SLL, 2016. Control of Electric Lighting, Lighting Guide 14, Society of Light and Lighting (SLL), London.)

Example of lighting control arrangement for a typical office area

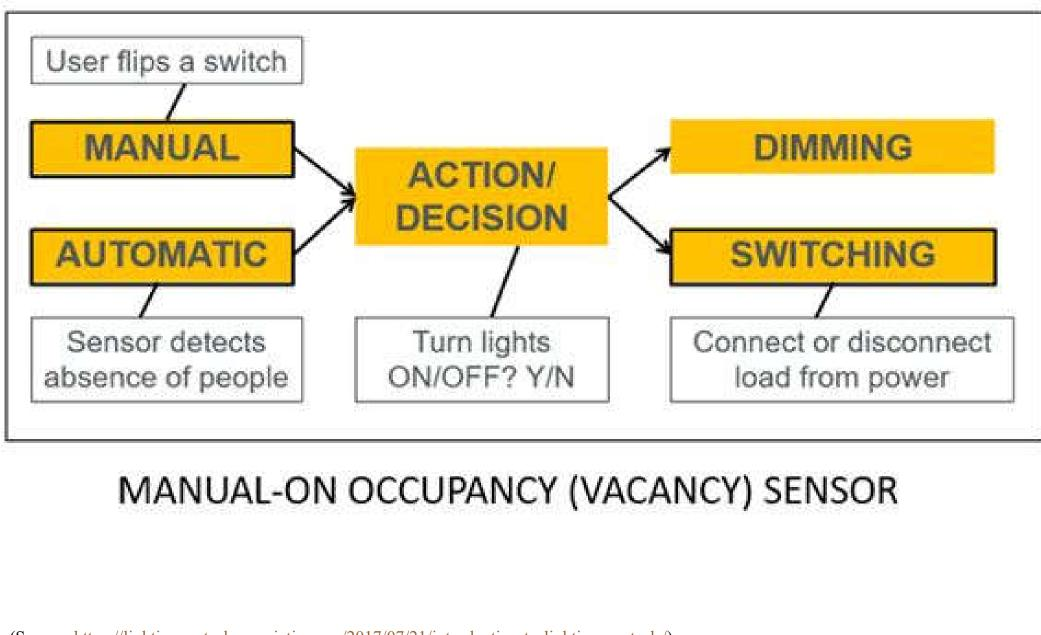


(Source: SLL, 2016. Control of Electric Lighting, Lighting Guide 14, Society of Light and Lighting (SLL), London.)

- The input to lighting controls may be manual, automatic or a combination of the two
  - Such as a manual-ON wallbox occupancy sensor
  - The automatic input may be based on time of day, occupancy, light level or some other condition
    - A microprocessor or logic circuit performs this function
- Sensor-based lighting control
  - Occupancy-based
  - Illumination-based

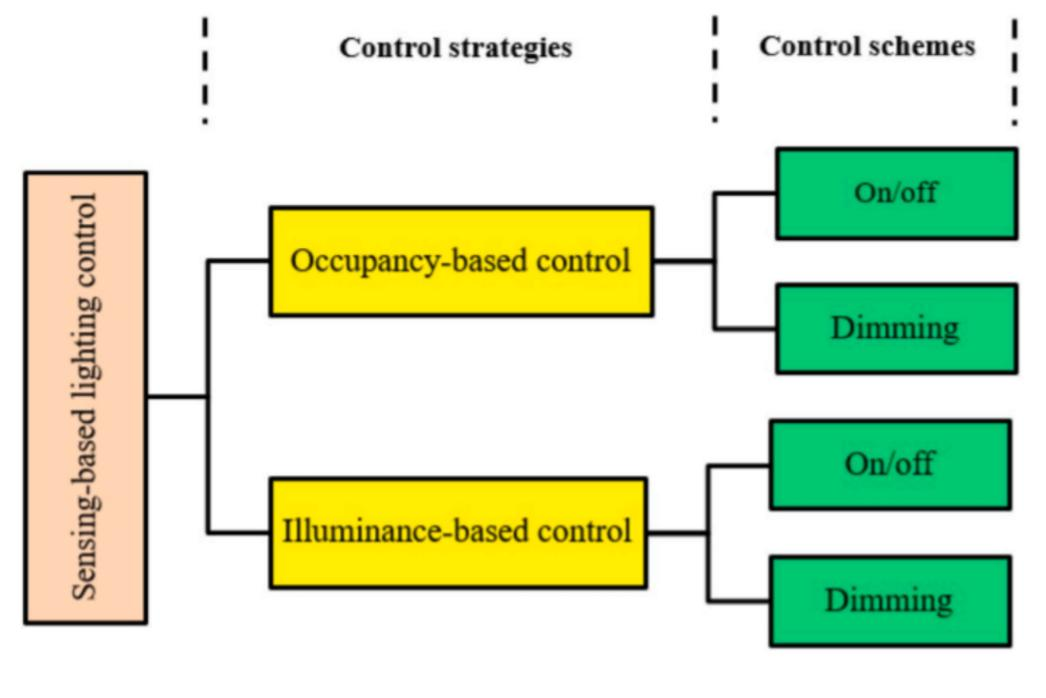


Manual & automatic lighting control strategies (manual-ON wallbox occupancy sensor)



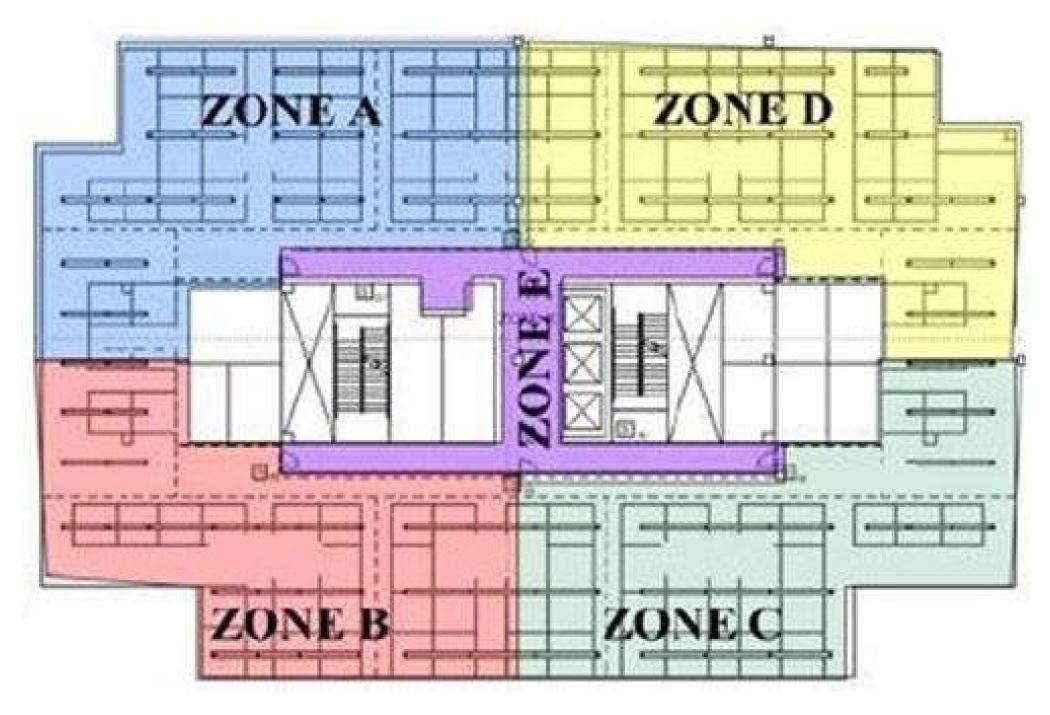
(Source: https://lightingcontrolsassociation.org/2017/07/21/introduction-to-lighting-controls/)

#### Categories of control strategies and schemes of lighting systems



(Source: Journal of Building Engineering, 31 (2020) 101342)

#### An example of control zoning for lighting control system



(Source: https://lightingcontrolsassociation.org/2017/07/21/introduction-to-lighting-controls/)

- In recent years, lighting controls have evolved two additional capabilities:
  - Adjust light source colour, including shade of white light (using LED light source)
  - Generate data via measuring and/or monitoring
- Basic functions of lighting controls
  - Switching (ON/OFF)
  - Dimming
  - Colour & correlated colour temperature (CCT)

#### Basic and advanced functions of lighting controls

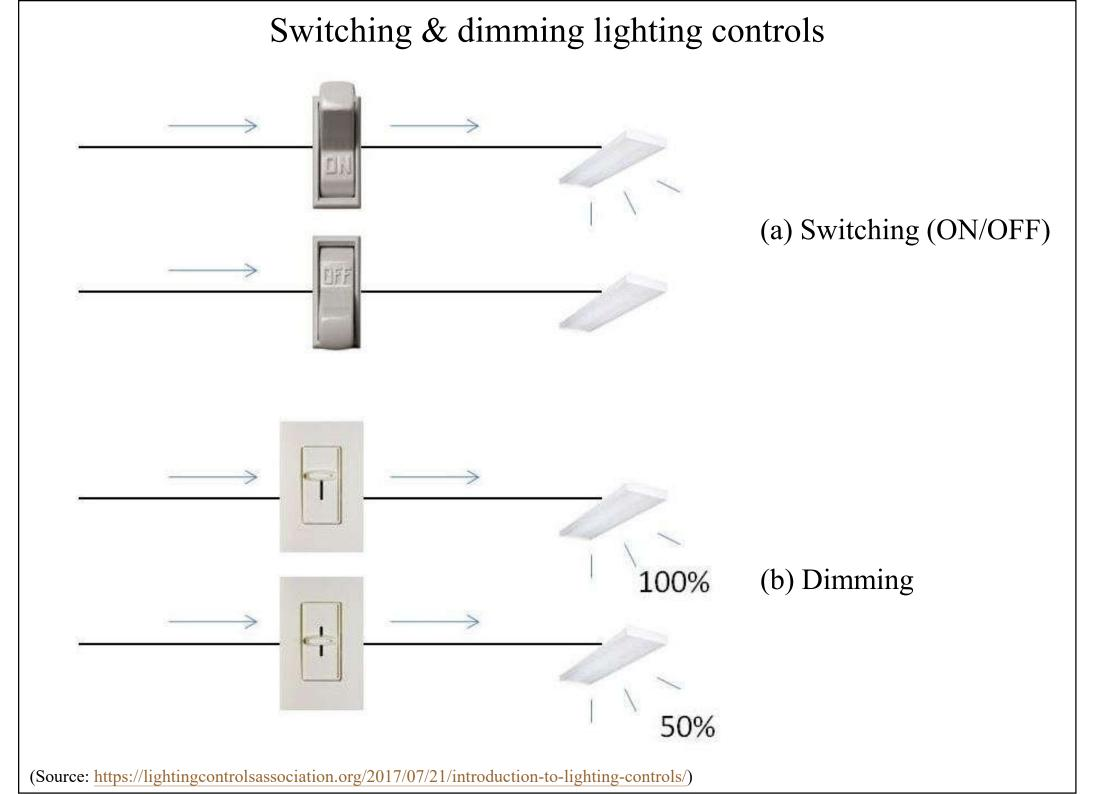
### (a) Basic functions:

WHAT	HOW
Produce the right amount of light	Light output (intensity) dimming
where the light is needed	Zoning of luminaires to controllers
and when the light is needed	Automatically reduce lighting when the space is unoccupied

#### (a) Advanced functions:

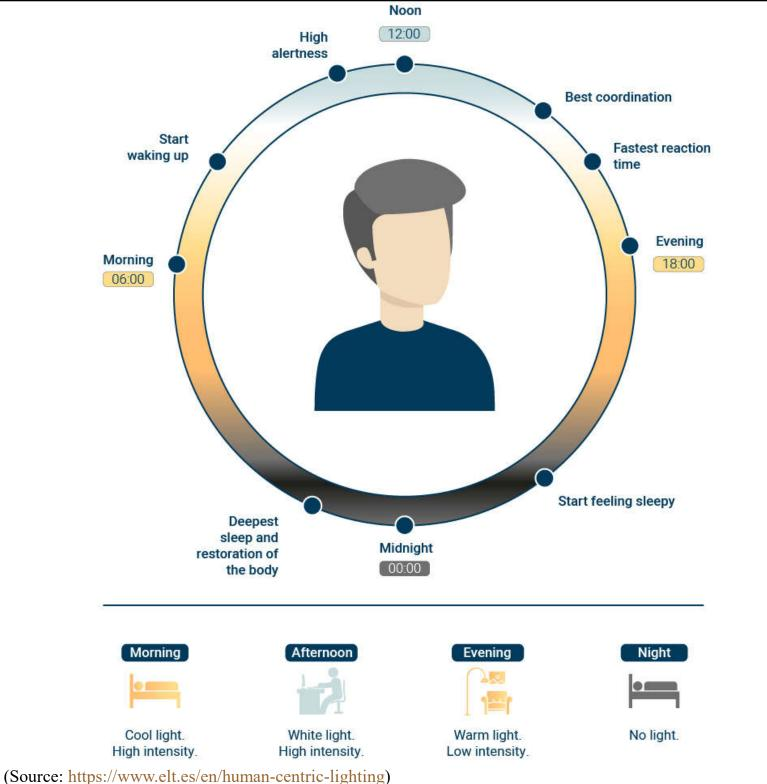
WHAT	HOW
Produce light at the right colour or shade of white light	Separately dimming arrays of LEDs with different colours or white-light correlated colour temperatures (CCTs)
allow remote programming and control	Control systems with programming and lighting management capability
and tell you how your lights are performing	Centralized intelligent control systems with measuring and/or monitoring/alarm capability

(Source: https://lightingcontrolsassociation.org/2017/07/21/introduction-to-lighting-controls/)

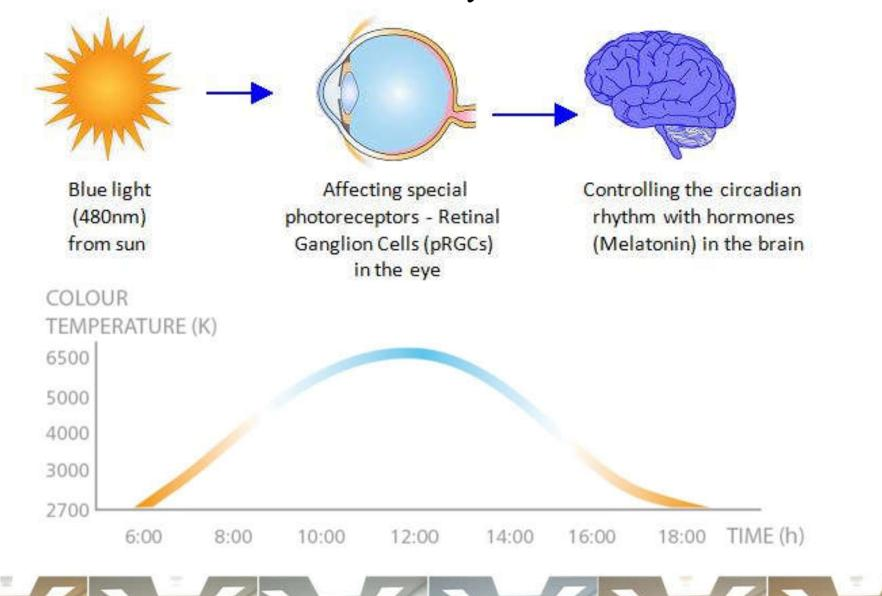


#### Lighting control of correlated colour temperature (CCT)



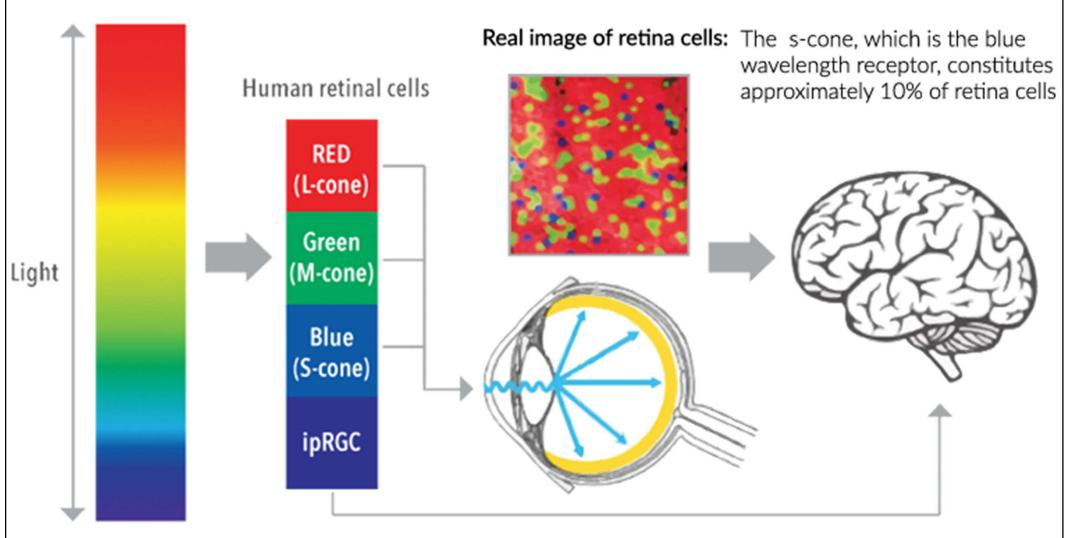


Physiological and psychological benefits of human centric lighting (HCL) Control of colour temperature for human centric lighting (HCL) & circadian cycles



(Source: https://www.led-lighting.lighting/human-centric.php)

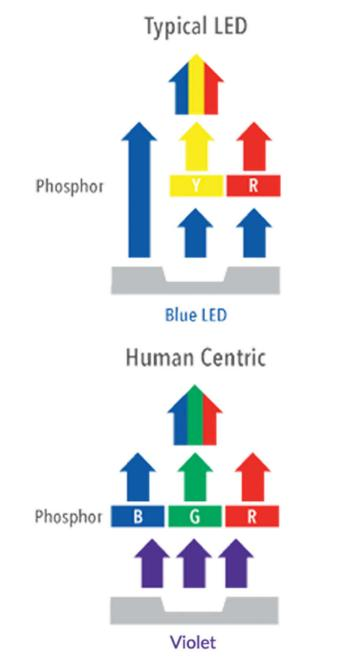
### Considerations of lighting colour for non-visual effects

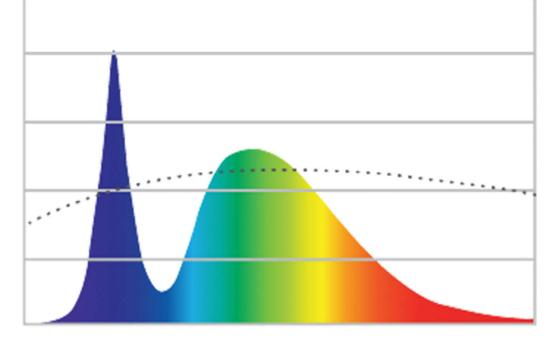


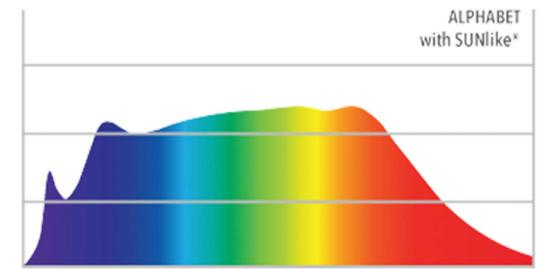
ipRGC responds to blue light and sends a melatonin suppression signal to the brain

(Source: https://brucklighting.com/ledra-learning-lab/human-centric-lighting.html)

#### Tuning & control of spectrum for human centric lighting (HCL)

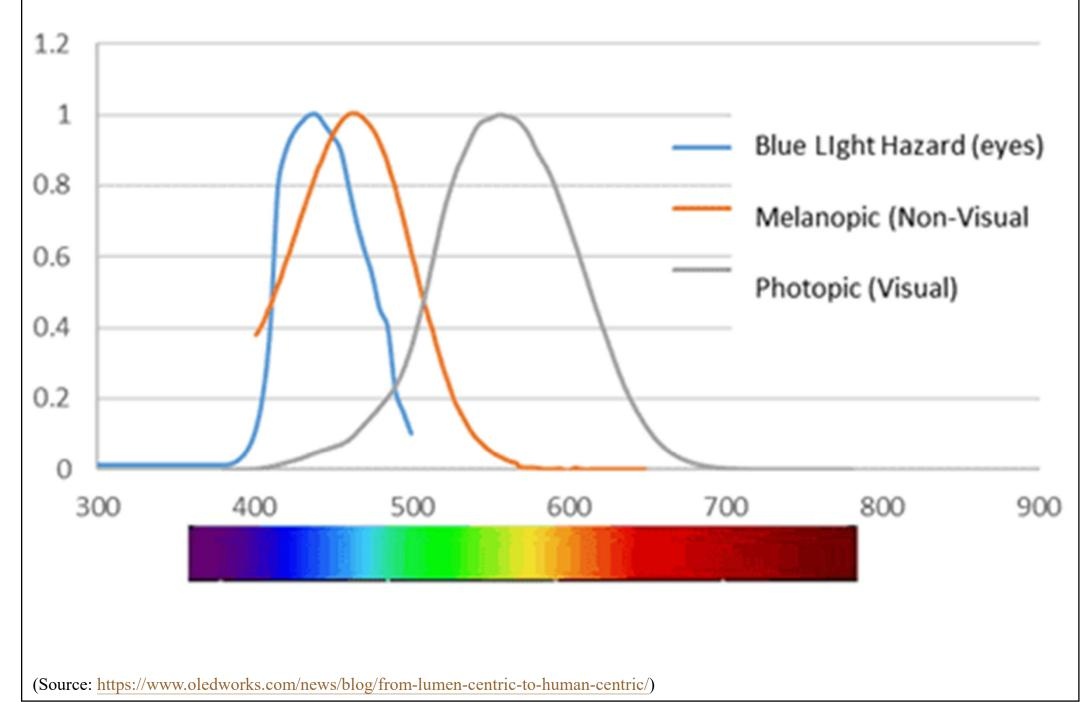






(Source: https://brucklighting.com/ledra-learning-lab/human-centric-lighting.html)

Photopic curves & spectral sensitivity for visual & non-visual biological responses (melanopic & blue light hazard)



### **Further Reading**



- The Electric Light (Edison Tech Center) http://www.edisontechcenter.org/Lighting.html
- Electrical ballast Wikipedia
   <u>http://en.wikipedia.org/wiki/Electrical\_ballast</u>
- Introduction to Lighting Controls <u>https://lightingcontrolsassociation.org/2017/07/21/int</u> <u>roduction-to-lighting-controls/</u>